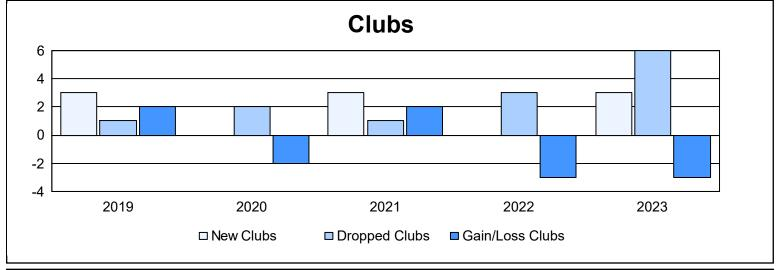
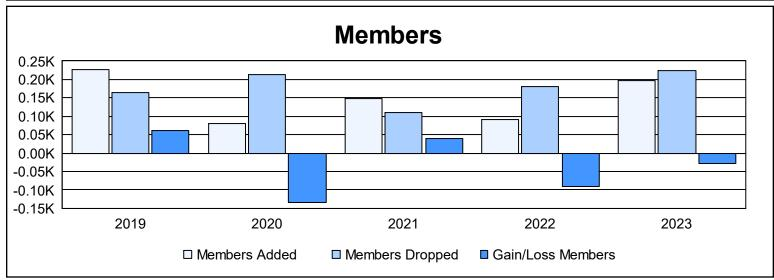
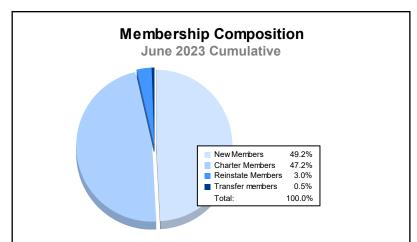
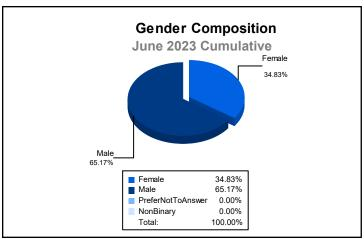
District U 1 As of June 2023 Cumulative

Year	New Clubs	Dropped Clubs	Gain/ Loss Clubs	New Members	Charter Members	Reinstate Members	Transfer Members	Total Member Added	Total Members Dropped	Gain/ Loss Members
2018-2019	3	1	2	84	121	8	13	226	165	61
2019-2020	0	2	-2	71	2	3	3	79	213	-134
2020-2021	3	1	2	69	76	3	1	149	110	39
2021-2022	0	3	-3	68	8	2	12	90	181	-91
2022-2023	3	6	-3	97	93	6	1	197	225	-28
Average	2	3	-1	78	60	4	6	148	179	-31









MBR0065 Page 2 of 2 3/6/2024 2:30:54PM